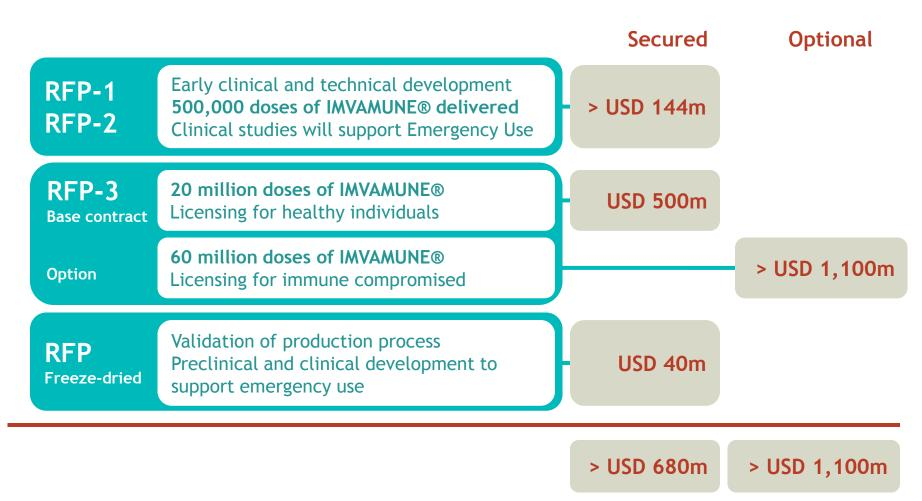
IMVAMUNE® ...meets requirements by FDA

Conference Call: 18 March 2010



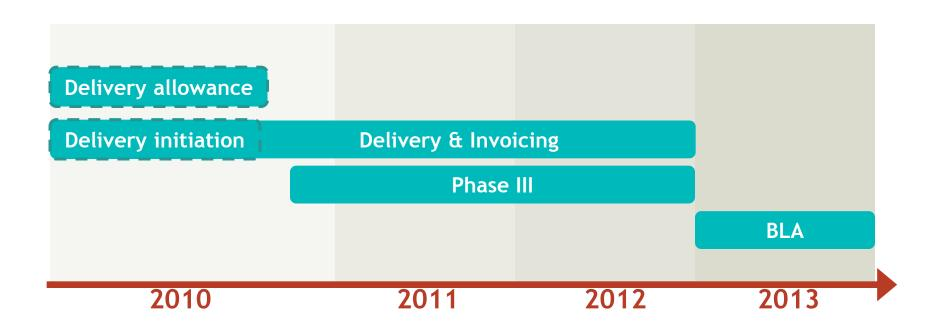
Contracts with the US government





RFP-3 - Outlook

Delayed initiation of delivery, but overall schedule maintained





Process for delivery of IMVAMUNE® to the US Government (USG)

Bavarian Nordic submits all necessary EUA data - November 2008

FDA inspects manufacturing sites and notifies Bavarian Nordic that it has met qualifications to deliver IMVAMUNE® to the USG by March 2010

Following final administrative procedures within USG - BN will be notified to initiate delivery IMVAMUNE® by Q2 2010

Delivery is expected to be initiated by the first half of 2010



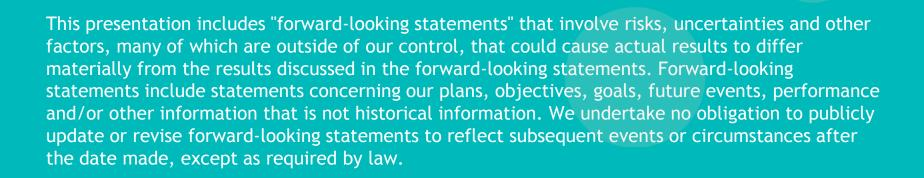
Selected news flow and scientific triggers

Biodefence

IMVAMUNE® (Smallpox)

- Start up delivery of 20 million doses to the US, 2010
- Ongoing negotiations regarding non-US orders, 2010
- Completion of Phase II study in AD patients, 2010
- Completion of Phase II booster study, 2010
- Initiation of Phase III, 2010





Smallpox vaccine stockpiles

1st and 2nd generation vaccines

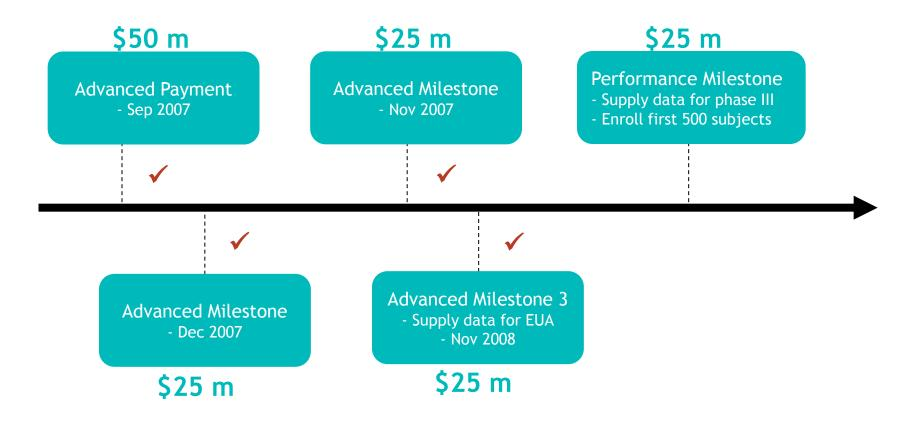
| Country | Doses (millions) | % covered |
|----------------|------------------|-----------|
| USA | 300 | 100 |
| Germany | 100 | 100 |
| United Kingdom | 80 | 100 |
| France | 60 | 100 |
| Netherlands | 20 | 100 |
| Czech Republic | 10 | 100 |
| Israel | 7 | 100 |
| Denmark | 6 | 100 |
| Singapore | 4 | 100 |
| South Africa | 30 | 70 |
| Malaysia | 15 | 65 |
| Austria | 3 | 40 |
| Switzerland | 3 | 40 |
| Japan | 31 | 25 |
| Korea | 10 | 20 |
| Canada | 6 | 20 |

| County | Dagas (millians) | 0/ d |
|-----------|------------------|-----------|
| Country | Doses (millions) | % covered |
| Greece | 2 | 20 |
| Spain | 6 | 15 |
| Ireland | 1 | 15 |
| Norway | 1 | 15 |
| Italy | 5 | 10 |
| Belgium | 1 | 10 |
| Hungary | 1 | 10 |
| Sweden | 1 | 10 |
| Iran | 2 | 5 |
| Australia | 1 | 5 |
| Poland | 1 | 5 |
| India | 6 | 1 |
| Croatia | 1 | 1 |
| Slovakia | 1 | 1 |
| Turkey | 1 | 1 |
| WHO | 2.5 | N/A |

Total doses: 718.5 million



US contract (RFP-3) - Status

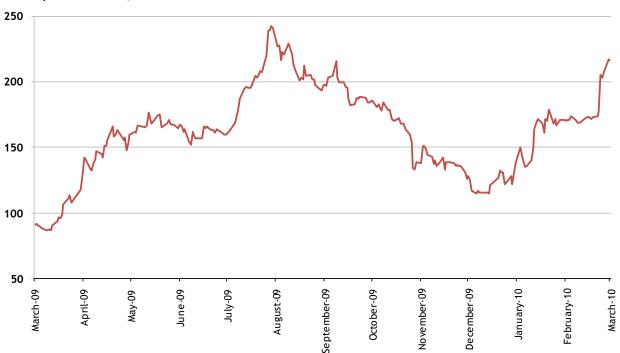


\$125 million already received under the contract Hereof will \$50 million be booked pro rata with deliveries



The Bavarian Nordic share

Share performance, 12 months



| No. of shares, 100% free-float | 11.91m | |
|---|-------------------|--|
| Registered share capital | 84% | |
| No. of registered shareholders | 16,100 | |
| Distribution of shares | DK: 84%, ROW: 16% | |
| Largest shareholders (>5%) A.J. Aamund A/S, ATP, LD | | |

| Share price (17 Mar 2010) | DKK 218 |
|------------------------------|----------------------|
| High/low 52 weeks | 243 / 87 |
| Market cap | ~ DKK 2.6 bn |
| Net free liquidity per share | DKK 15 (31 Dec 2009) |
| Volume (daily average) | 23,000 |

